Weight Reduction

Denise K. Houston, PhD, RD Section on Gerontology and Geriatric Medicine Department of Internal Medicine

> **Wake Forest**[®] School of Medicine

Disclosures

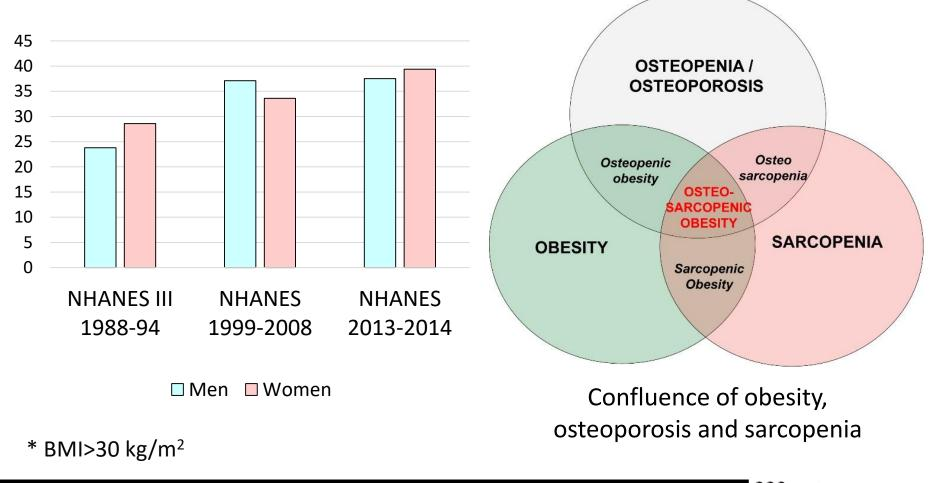
 Current funding: R01 AG056418; R01 AG050656; R01 AG042411; R56 HL134989; R01 AG018915; U01 DK057136; P30 AG021332

Wake Forest

School of Medicine

- Other financial relationships: none
- Conflicts of interest: none

Trends in obesity* among older adults



Flegal et al., JAMA 2010, 2016. Ilich. JAMDA 2017.

Wake Forest[®] School of Medicine

Evidence shows weight loss improves physical function, metabolic risk factors, and chronic conditions over the short term

School of Medicine

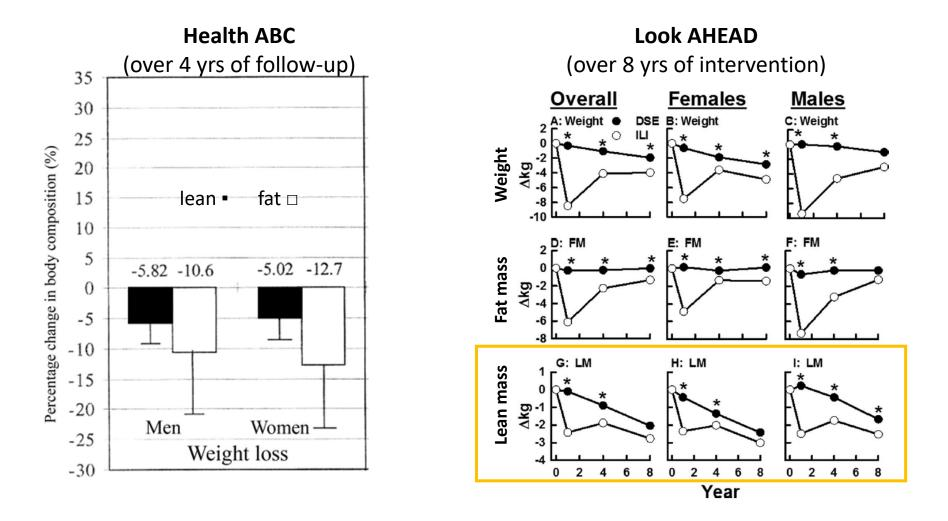
In obese older adults with chronic conditions or functional limitations, supervised, short-term, behavioral weight-loss interventions:

- Improve physical function
- Reduce systemic markers of inflammation
- Improve cardiovascular risk factors
- Improve diabetes symptoms and risk factors
- Improve arthritis and pain symptoms

Despite this evidence, there are concerns regarding weight loss in older adults

- Nutritional inadequacy
 - Caloric restriction during weight loss may exacerbate already low nutrient intakes
- Exacerbate age-related losses in lean mass
 - Sarcopenic obesity
 - Initiate/worsen functional decline

Effects of weight loss on lean mass



Newman et al., Am J Clin Nutr 2005. Pownall et al., Obesity 2015.

Despite this evidence, there are concerns regarding weight loss in older adults

- Nutritional inadequacy
 - Caloric restriction during weight loss may exacerbate already low nutrient intakes
- Exacerbate age-related losses in lean mass
 - Sarcopenic obesity
 - Initiate/worsen functional decline
- Exacerbate age-related losses in bone mineral density

School of Medicine

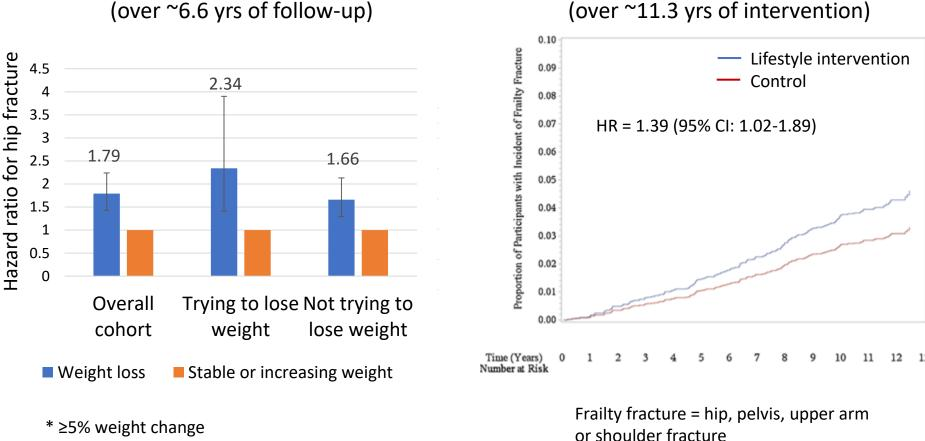
Increase risk of fractures

Effects of weight loss on bone mineral density and risk of fractures

Study of Osteoporotic Fractures

(over ~6.6 yrs of follow-up)



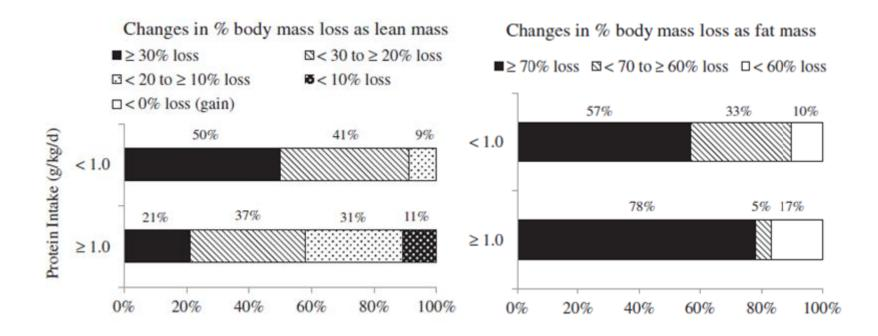


Adapted from Ensrud et al., J Am Geriatr Soc 2003. Johnson et al., J Bone Miner Res 2017.

Potential strategies to mitigate the loss of lean mass and bone mineral density during weight loss



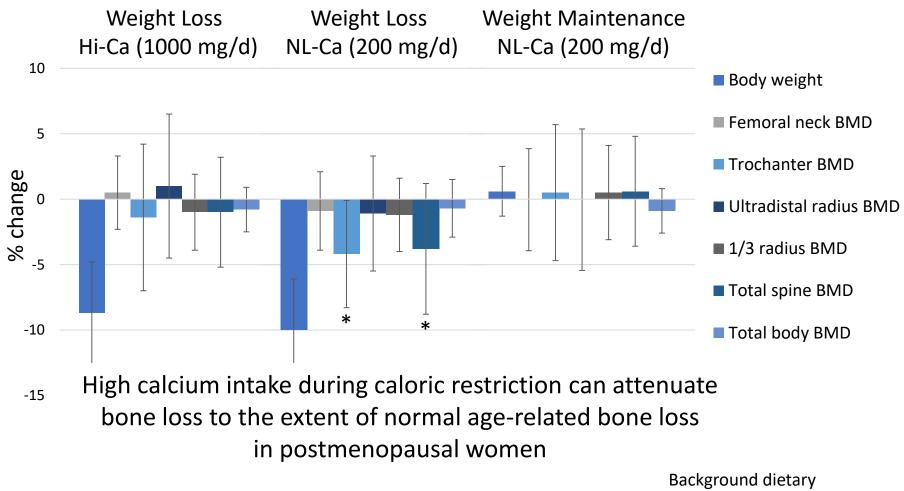
Can higher protein intake mitigate the loss of lean mass (and augment fat mass loss) during caloric restriction?



Older adults (50+ yrs) consuming a higher protein diet during caloric restriction retained more lean mass while losing more fat mass

Kim et al., Nutr Rev 2016. Meta-analysis of 20 studies.

Can calcium supplementation attenuate bone loss during caloric restriction?



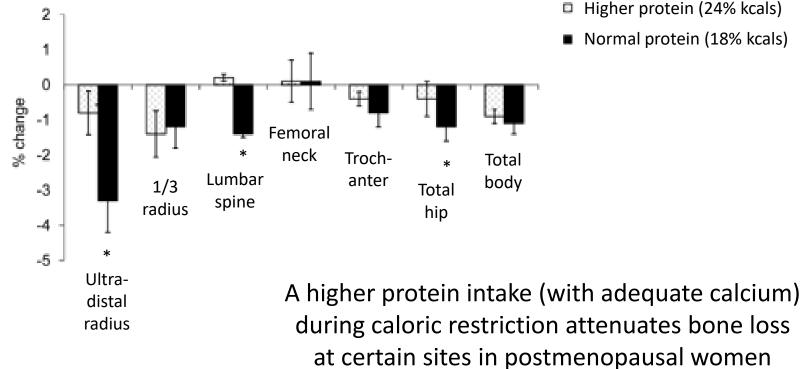
* p<0.05 from Weight Maintenance NL-Ca

Ca intake ~600 mg/d

Wake Forest[®] School of Medicine

Adapted from Riedt et al., J Bone Miner Res 2005.

Can higher protein intake attenuate bone loss during caloric restriction?



Higher protein (24% kcals)

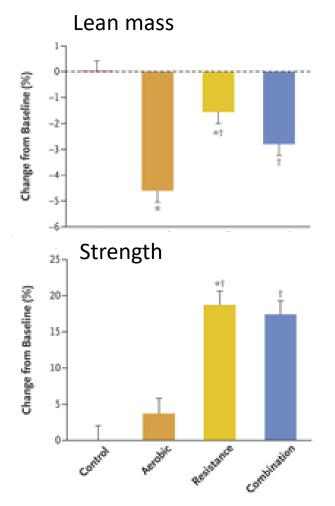
Normal protein (18% kcals)

*p <0.05; All participants received 1200 mg calcium/d

🕦 Wake Forest[®] School of Medicine

Sukumar et al., J Bone Miner Res 2011.

Can exercise mitigate the loss of lean mass and bone during caloric restriction?



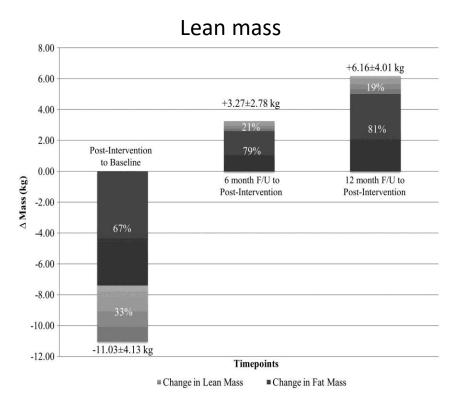
Crange for the second s

Both resistance training and a combination of resistance and aerobic training attenuated the loss of lean mass and bone mineral density during caloric restriction in frail older adults

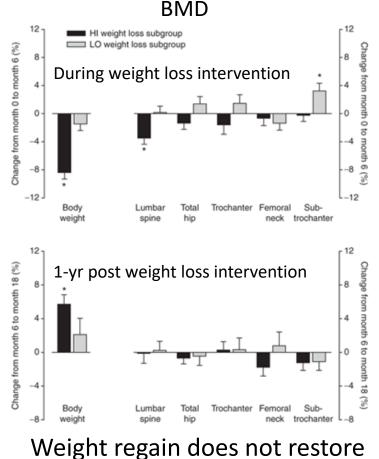
*p<0.05 for the comparison with the control group; †p<0.05 for the comparison with the aerobic group



Does weight regain restore lost lean mass and bone following caloric restriction?



More lean mass is lost during weight loss than is gained during weight regain



weight loss-induced bone loss

Beavers et al., Am J Clin Nutr, 2011. Villalon et al., Obesity 2011. Postmenopausal women.

Obesity in Older Adults: Position Statement of the American Society for Nutrition and the Obesity Society, 2005

- "Weight-loss therapy that minimizes muscle and bone losses is recommended for older persons who are obese and who have functional impairments or medical complications that can benefit from weight loss"
 - Primary approach lifestyle intervention involving diet, physical activity, and behavior modification
 - Goal 5-10% weight loss followed by weight maintenance

2013 AHA/ACC/TOS Guidelines for the Management of Overweight and Obesity in Adults

"The overall safety of weight loss interventions for patients aged 65 and older remains controversial. Although older participants tend to respond well to comprehensive behavioral weight loss treatments and they experience the same improvements in CVD risk factors as do middle-age participants, the effect of weight loss treatment on risk for CVD, longevity, and osteoporosis has not been extensively studied."

Treatment of obesity in older adults

- Diet plan: reduce energy intake (500-750 kcal/d) while assuring adequate intake of protein (1.0-1.2 g/kg body weight/d) and essential micronutrients (1200 mg/d calcium and 800-1000 IU/d vitamin D)
- Choose more nutrient-dense and less energy-dense foods
- Engage in weight-bearing and/or resistance exercise




Knowledge gaps

- Are there weight loss treatments that preferentially target fat while preserving lean and bone mass?
- What are the underlying mechanisms regulating lean and bone mass during weight loss and weight regain?
- If weight is regained, do health benefits of the past weight loss persist?
- Which obese older adults should be targeted?
 - Those with indications for weight loss (e.g., mobility disability, metabolic disease)?
 - Those with sarcopenia?
 - Those with osteopenia/osteoporosis?

Research Opportunities

- Identification of:
 - Weight loss interventions designed to target fat but preserve lean and bone mass
 - Optimal weight loss interventions for obese patients with sarcopenia and/or osteopenia/osteoporosis
 - Underlying mechanisms that regulate lean and bone mass during weight loss/regain
 - Weight loss interventions designed to optimize weight and fat loss maintenance
- Weight loss studies in men
- Long-term follow up of weight loss interventions



Questions?

Acknowledgements: Stephen Kritchevsky, PhD, Barbara Nicklas, PhD, and Kristen Beavers, PhD, RD Wake Forest Pepper Center