Role of Inflammation in peri-illness stress: potential targets/pathways in delirium



Disclosures

Current funding:

- NIH NIA 5R01AG033679 (Dugan) Systemic Inflammation and Central Nervous System Dysfunction, Administrative Supplement to
- 5R01AG033679 (Dugan), NIH 1R01EB012284 01 (Gropler; Dugan Co-Inv) PET Imaging of Myocardial Oxidative Stress in T2DM,
- DP3DDL094352 (Sharma; Dugan Co-Inv) Novel Paradigms in Diabetic Complications

Other financial relationships:

 Consulting (TBP, Inc.) Development of fullerene therapeutics for Parkinson's

Conflicts of interest: None



Delirium and schizophrenia: parallels which may be informative

Both have positive and negative signs and symptomatology: Psychosis Paranoia Delusions Disordered thinking Agitation (but like delirium, schizophrenia can also produce apathy/hypoactivity in some patients

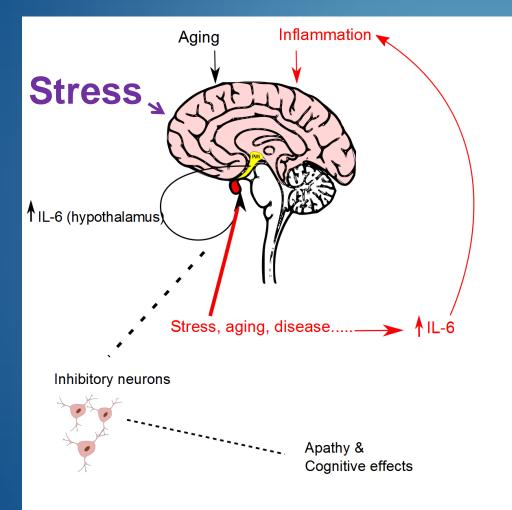
Schizophrenia: developmental (inflammatory?) insult produces vulnerability to second stress

Delirium: environmental (and inflammatory?) insult produces vulnerability to second stress

Both may also involve dysfunction of inhibitory circuits in brain to produce multi-neurotransmitter system deficits

UC San Diego School of Medicine

Proposed interactions between inflammation, aging and risk of delirium



•IL-6 proposed as "Gerontologist's cytokine" by William Ershler, 1993

•Circulating IL-6 is consistently associated with diabetes, obesity, OSA, atherosclerosis, HTN, aging, Alzheimers, Parkinsons, depression, psychosis, schizophrenia

•IL-6 levels predict cognitive deficits in all these diseases, and even in healthy subjects

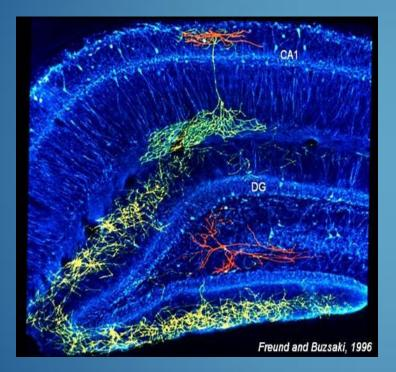
•IL-6 directly mediates deficits in critical inhibitory neurons which are necessary for normal information processing and encoding, learning, memory, and attention.

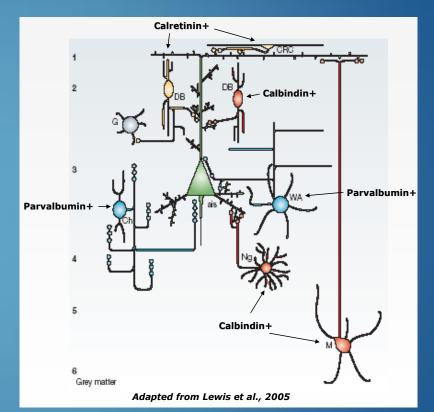




Expected effects of inhibitory interneuron dysfunction

inhibitory axons = green inhibitory dendrites = red

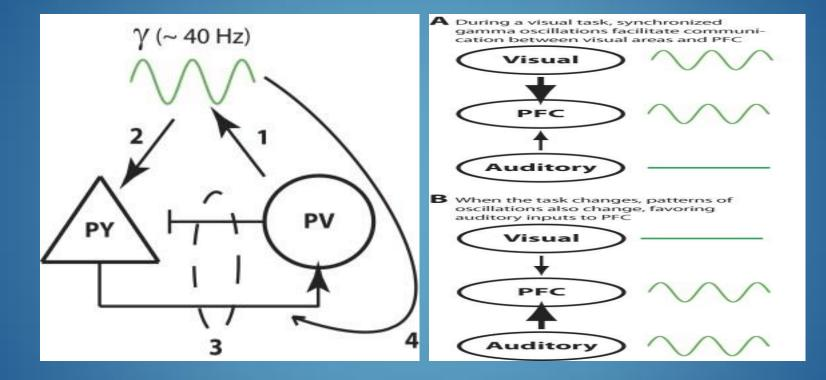




Inhibitory PV-interneurons regulate excitatory neurotransmission

UC San Diego School of Medicine

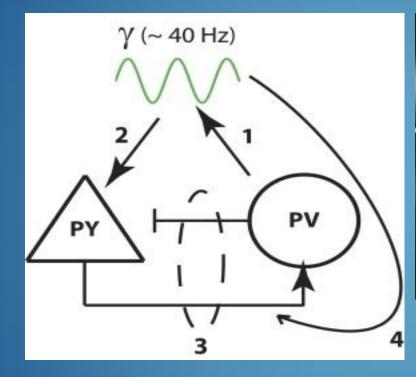
PV Interneurons control the Gamma oscillations needed for information processing and encoding





Vikaas S. Sohal, *Biological Psychiatry* Volume 71, Issue 12 2012 1039 - 1045

PV Interneurons control the Gamma oscillations needed for information processing and encoding



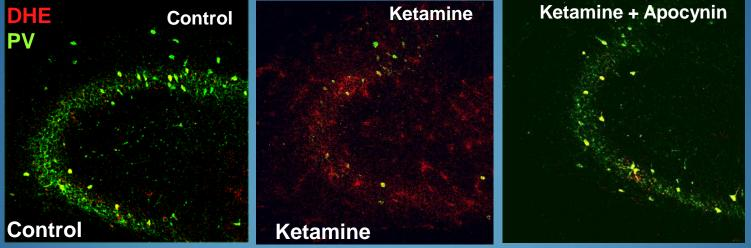


Vikaas S. Sohal, Biological Psychiatry Volume 71, Issue 12 2012 1039 - 1045

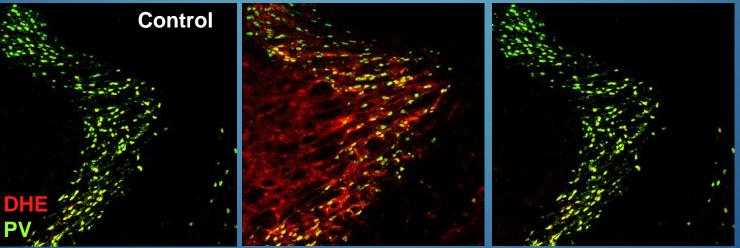


Brain Inflammation Produced by IL-6 and Nox2: Subanesthetic Ketamine Model of Schizophrenia

Hippocampus

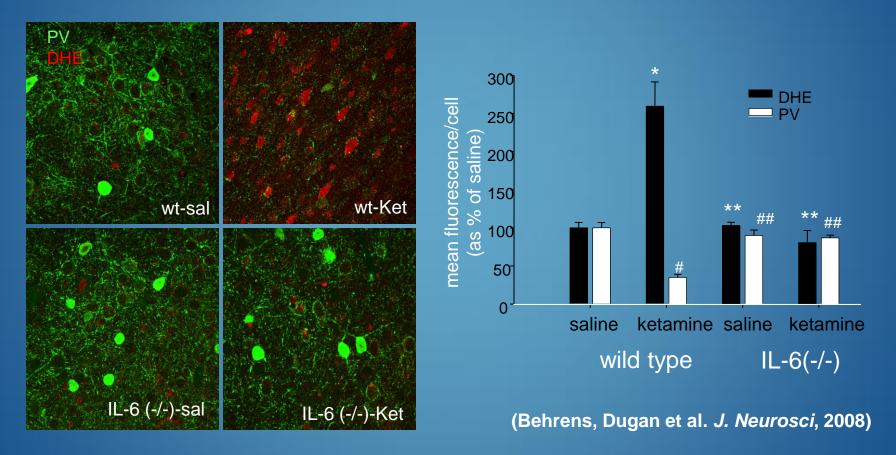


Reticular Nucleus of the Thalamus



(Behrens, Dugan et al. Science, 2007)

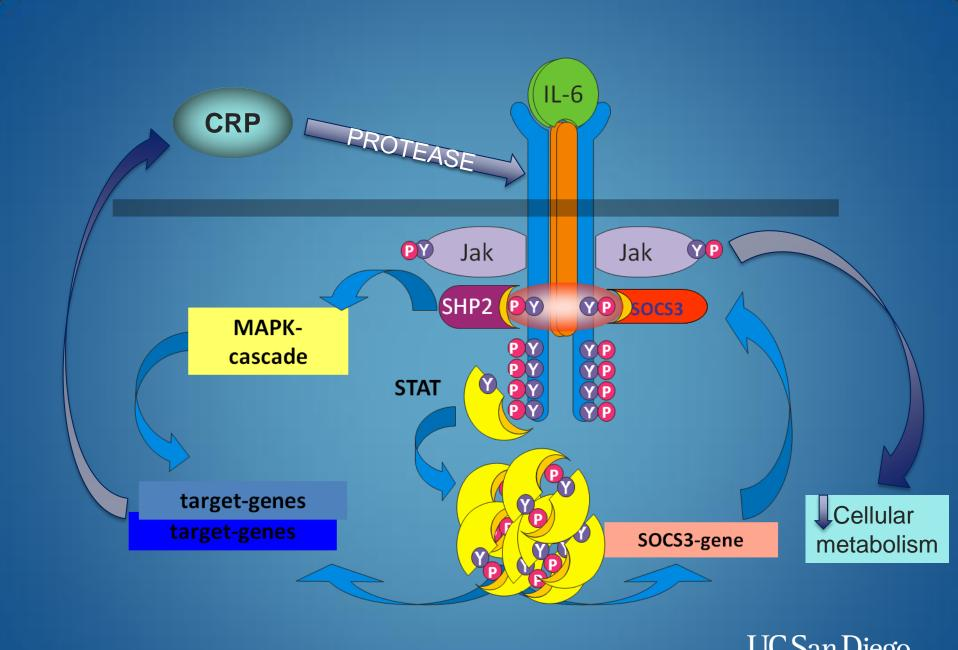
IL-6 is responsible for Nox2-dependent inflammatory superoxide production in the ketamine model *in vivo*



UC San Diego School of Medicine

Association of IL-6 and nervous system aging/dysfunction

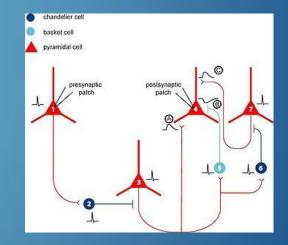
- Low concentrations needed for LTP, memory consolidation
- IL-6 mediates "sickness behavior" cognitive impairment during infection/injury
- IL-6 is significantly associated with cognitive deficits across disease states, regardless of disease process
- IL-6 most strongly associated with cognitive impairment across diseases, even in normal healthy older patients
- Age-related changes in neural volume and microstructure associated with interleukin-6 are ameliorated by a calorierestricted diet in old rhesus monkeys. Willette 2010



 $\frac{UCSanDiego}{\text{School of Medicine}}$

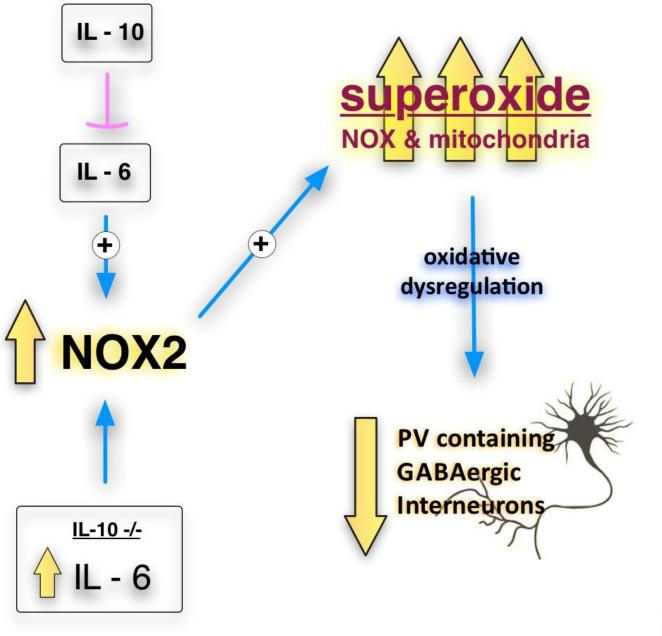
Clinical evidence that inhibitory neurons are dysfunctional: "benzodiazepine challenge" study

- Pandharipande P, Shintani A, Peterson J, Pun BT, Wilkinson GR, Dittus RS, Bernard GR, Ely EW. Lorazepam is an independent risk factor for transitioning to delirium in intensive care unit patients. Anesthesiology. 2006 Jan;104(1):21-6. Lorazepam, but not fentanyl, morphine, and propofol was an independent risk factor for ICU transition to delirium.
- Stonnington et al (2009) Double-blind crossover study of the cognitive effects of lorazepam in healthy apolipoprotein E (APOE)-epsilon4 carriers. J Clin Psychiatry 70:1379-1384



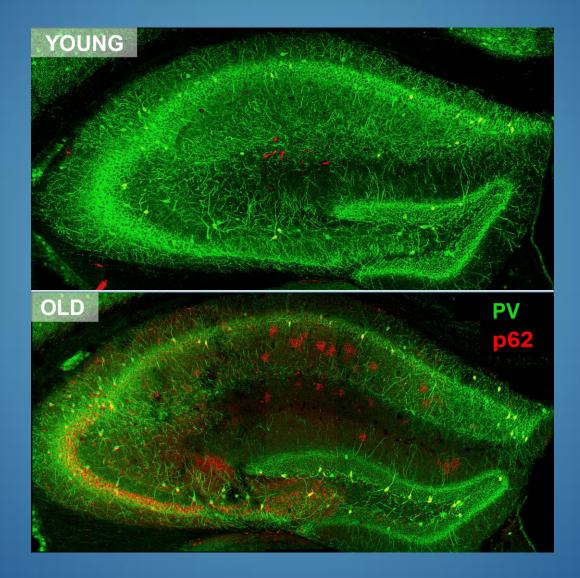
Pomara et al. 2005) Apolipoprotein E epsilon4 allele and lorazepam effects on memory in high-functioning older adults. Arch Gen Psychiatry 62:209-216.





in luicgo. Medicine

Aging alone induces injury to inhibitory neural circuitry



Inflammation, Aging, and Delirium

- Increased circulating markers of inflammation predict shorter lifespan and all-cause mortality in multiple studies.
- Low CRP, IL-6, TNFa and IL-1b are prevalent in long-lived populations across multiple studies and populations.
- Inflammatory markers are increased in patients with chronic disease such as DM, atherosclerosis, obesity, HTN, OSA, a sedentary lifestyle, depression, and with aging itself.
- The number of individuals with increased inflammatory cytokines >80% of those over 65. IL-6 most significant in multiple studies.
- Aberrant inflammatory signaling suggested to mediate significant component of mammalian aging (Walston, Guralnik, others)

Factors Which Increase IL-6

- Sedentary Lifestyle
- Obesity
- Lack of Sleep
- Depression
- Vitamin D Deficiency
- Genetics
- •Age
- Psychological stress
- Non-steroidal anti-inflammatory medications



Factors Which Decrease IL-6

Exercise (especially weight-bearing)
Maintaining Appropriate Weight
Good Sleep Hygiene
Psychological Coping Skills
Diet with Limited Red Meat
Wine (in moderation) – the French Paradox?



Conclusions and Future Directions

- 1. Delirium may an acute injury to the brain, so prevention may be key
- 2. Studies which carefully look at CNS inflammatory signaling and at the function of various neurotransmitter systems in delirium needed: may need new imaging tools.
- 3. Diurnal variation in cytokine levels and effects need to be factored into studies.
- 4. Development of animal models which model the anatomical, biochemical and behavioral components of delirium are needed****
- 5. Practice change to reduce known risk factors....infection, sleep deprivation, anesthesia, benzodiazepine use and withdrawal, lack of environmental cues to assist those with sensory and/or cognitive impairment, inadequate pain control, urinary retention, and psychosocial stress.



Acknowledgments

Dugan Lab

Will Nguyen Qingbo Tang Tania Manchenkov Agata Habas Edny Inui Katy Grey Andrei Chepetan Diana Lui Vidhya Nagarajan Ariele Greenfield Mike Rodgers Athena Lau Tony Nguyen Laura Belove Ada Ip Kevin Quick UCSD David Hall Kumar Sharma Gaby Haddad

Wash. U. Joel Perlmutter Mike Mintun Bob Machs Buck Institute Gordon Lithgow Simon Melov

Mike Alford - TDA

Scripps Amanda Roberts

The presenters would like to acknowledge support from NIH-NIA and NINDS, the Larry L. Hillblom Foundation; the Selma J. Hartke Fund for Aging Research (LLD), and a previous collaborative grant from Hartford-AFAR (LLD-JDW).

